Side walls






Versatile and expandable protection


Opaque side wall for the "Leipzig" shelter system with tubular frame and wall module made of powder-coated profiled sheet metal in RAL 9002 grey-white.

Article number	EAN	Width	Height	Depth
102001631	4250366526706	1600 mm	1880 mm	




Colour	RAL 9002 - Grey white	
Base material	Steel	
Weight	88,00 kg	
Surface treatment	Galvanised and color coated	
For model	Leipzig	
Side panel type	Troughed sheet	
Accessory type	Side wall	









The standardised base system of the "Leipzig" shelter offers many options for adaptation to individual requirements. No matter which you decide on, the "Leipzig" model always cuts a fine figure. It is suitable as robust protection for goods of all kinds – whether open, half-open or closed. The rear wall with its all-round tubular

frame provides weather and privacy protection. The side wall is made of sturdy, stainless profiled sheet metal. The tubular frame and wall are each coated in RAL 9002 grey-white. Suitable for models L16, L17, L18 and L19.

- + Opaque wall module made of profiled sheet metal
- + Protection from view, wind and rain
- + All-round tubular frame
- + Powder coated on both sides in RAL 9002 grey white

Further information on our products and contact options at: www.wsm.eu/en.

No guarantee can be given for the completeness and correctness of the data and illustrations.